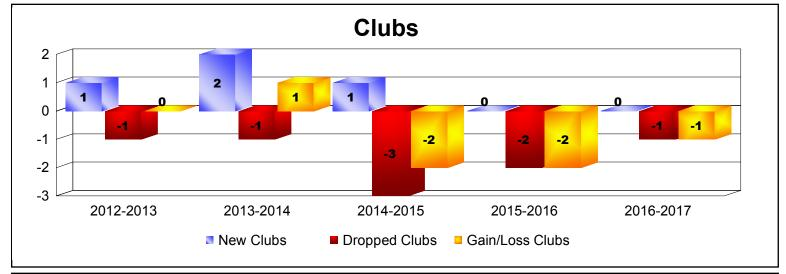
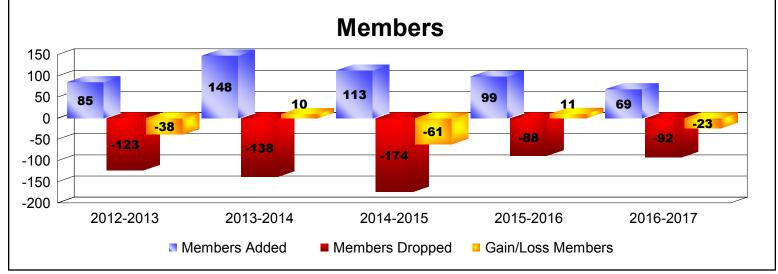
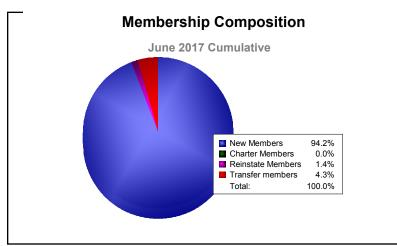
District 7 N

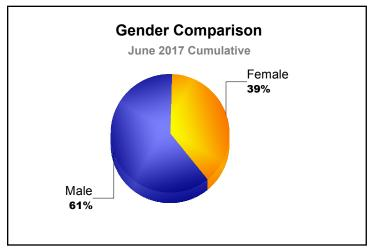
As of June 2017 Cumulative

Year	New Clubs	Dropped Clubs	Gain/ Loss Clubs	New Members	Charter Members	Reinstate Members	Transfer Members	Total Member Added	Total Members Dropped	Gain/ Loss Members
2012-2013	1	-1	0	53	25	3	4	85	-123	-38
2013-2014	2	-1	1	95	46	7	0	148	-138	10
2014-2015	1	-3	-2	63	32	4	14	113	-174	-61
2015-2016	0	-2	-2	89	1	2	7	99	-88	11
2016-2017	0	-1	-1	65	0	1	3	69	-92	-23
Average	1	-2	-1	73	21	3	6	103	-123	-20









MBR0065 Page 1 of 1 7/21/2017 12:52:29PM